

1N5820 THRU 1N5822

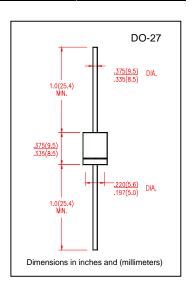
VOLTAGE RANGE CURRENT 20 to 40 Volts 3.0 Ampere

FEATURES

- Fast switching
- Low forward voltage, high current capability
- Low power loss, high efficiency
- High current surge capability
- High temperature soldering guaranteed: 250°C/10 seconds,0.373" (9.5mm) lead length At 5 lbs.(2.3kg) tension

MECHANICAL DATA

- Case: Transfer molded plastic
- Epoxy: UL94V-0 rate flame retardant
- Polarity: Color band denoted cathode end
 - Lead: Plated axial lead, solderable per MIL-STD-202E
 - method 208C
- Mounting position: Any
- Weight: 0.042ounce, 1.19 gram



MAXIMUM RATINGS AND ELECTRICAL CHARACTERISTICS

- Ratings at 25°C ambient temperature unless otherwise specified
- Single Phase, half wave, 60Hz, resistive or inductive load
- For capacitive load derate current by 20%

		SYMBOLS	1N5820	1N5821	1N5822	UNIT
Maximum Repetitive Peak Reverse Voltage		V_{RRM}	20	30	40	Volts
Maximum RMS Voltage		V_{RMS}	14	21	28	Volts
Maximum DC Blocking Voltage		V_{DC}	20	30	40	Volts
Maximum Average Forward Rectified Current 0.375 $^{\prime\prime}$ (9.5mm) lead length at T_L =95 $^{\circ}$ C		I _(AV)	3.0			Amps
Peak Forward Surge Current 8.3mS single half sine-wave superimposed on rated load (JEDEC method)		I_{FSM}	80			Amps
Maximum Instantaneous Forward Voltage (Note 1) at	3.0A	$V_{\rm F}$	0.475	0.500	0.525	Volts
	9.4A	V F	0.850	0.900	0.950	
Maximum DC Reverse Current at rated DC Blocking Voltage at (Note 1)	$T_A = 25^{\circ}\text{C}$	т	0.5			mA
	T _A = 100 °C	I_R	20			
Typical Junction Capacitance (NOTE 2)		C_{J}	250			pF
Typical Thermal Resistance (NOTE 3)		$R_{ heta JL}$	15			°C/W
Operation and Storage Temperature Range		T_{J} $.T_{STG}$	(-55 to +125)			$^{\circ}\mathbb{C}$

Notes:

- 1. Pulse test 300 μ s pulse width,1% duty cycle
- 2. Measured at 1.0MHz and applied reverse voltage of 4.0 Volts
- 3. Thermal resistance from junction to ambient P.C.B .mounted with 0.375"(9.5mm)lead length with 2.5" $\times 2.5$ " $(63.5 \times 63.5 \text{mm})$ copper pads



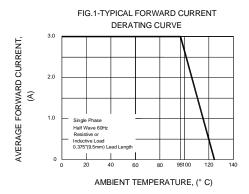
1N5820 THRU 1N5822

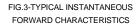
VOLTAGE RANGE

20 to 40 Volts

CURRENT 3.0 Ampere

RATING AND CHRACTERISTIC CURVES 1N5820 THRU 1N5822





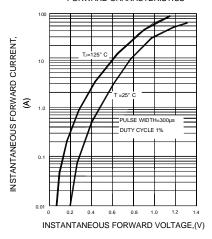
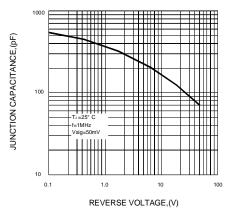


FIG.5-TYPICAL JUNCTION CAPACITANCE



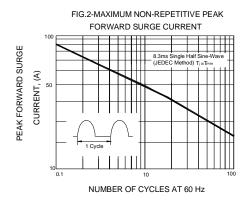


FIG.4-TYPICAL REVERSE CHARACTERISTICS

