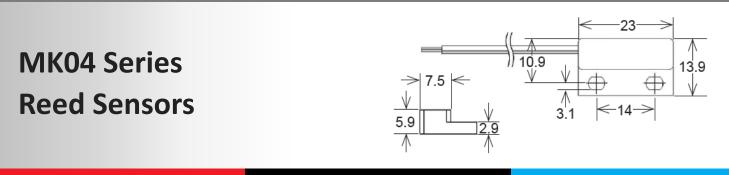


Custom Engineered Solutions for Tomorrow

Series Datasheet – MK04 Reed Sensors

www.standexmeder.com



- > Features: Standard Screw Fastening Reed Sensor with Cable Termination, Five Operation Sensitivities
- Applications: Door & Window Contacts, Pneumatic or Hydraulic Actuator Position Indication & Others
- Markets: Appliance, Industrial, Security & Others

Part Description: MK 04-0X00X-					<b>00X</b>	
	Contact QTY	Contact Form	Switch Model	Magnetic Sensitivity	Cable Length (mm)	Termination
	01	А, В, С	66, 75, 90	B, C, D, E, F, G	200, 300, 500, 1,000, 1,500, 2,000, 3,000, 5,000	W

Customer Options	Switch Model			1 los te
Contact Data	66	75	90	Unit
Rated Power (max.) Any DC combination of V&A not to exceed their individual max.'s	10	10	10	W
Switching Voltage (max.) DC or peak AC	200	500	175	V
Switching Current (max.) DC or peak AC	0.5	0.5	0.5	А
Carry Current (max.) DC or peak AC	1.0	1.0	1.0	А
Contact Resistance (max.) @ 0.5V & 50mA	150	200	150	mOhm
Breakdown Voltage (min.) According to EN60255-5	0.25	1.5	0.2	kVDC
<b>Operating Time (max.)</b> Incl. Bounce; Measured with w/ Nominal Voltage	0.7	0.5	0.7	ms
Release Time (max.) Measured with no Coil Excitation	0.05	0.1	1.5	ms
Insulation Resistance (typ.) Rh<45%, 100V Test Voltage	1010	1010	10 <sup>9</sup>	GOhm
Capacitance (typ.) @ 10kHz across open Switch	0.3	0.4	1.5	pF



USA: +1.8 Europe: +49. Asia: +86.

+1.866.782.6339 +49.7731.8399.0 +86.21.37820625 | salesusa@standexmeder.com | info@standexmeder.com | salesasia@standexmeder.com



Custom Engineered Solutions for Tomorrow

# A Global Leader in the Design, Development, and Manufacture of Sensor and Magnetic Components

## Series Datasheet – MK04 Reed Sensors

Housing and Cable Specifications			
Housing Material	PBT Glass Fibre Reinforced		
Case Color	White		
Sealing Compound	Polyurethan		
Cable Typ	Flat Cable		
Cable Material	PVC		
Cross Section (mm <sup>2</sup> )	2 x 0.14 / 3x0,14		


Environmental Data	Unit		
Shock Resistance (max.) 1/2 sine wave duration 11ms	50	g	
Vibration Resistance (max.)	20	g	
Operating Temperature Cable not moved	-05 to 70	°C	
Operating Temperature Cable moved	-30 to 70	°C	
Storage Temperature	-30 to 70	°C	

Glossary Contact Form					
Form A	NO = Normally Open Contacts SPST = Single Pole Single Throw				
Form B	NC = Normally Closed Contacts SPST = Single Pole Single Throw				
Form C	Changeover SPDT = Single Pole Double Throw				

Glossa	ry Magr	netic Ser	nsitivity				
Sens.	Α	В	С	D	E	F	G
AT	05-10	10-15	15-20	20-25	25-30	30-35	35-40



## www.standexmeder.com



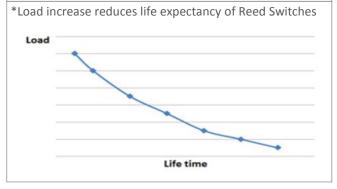
### Handling & Assembly Instructions

- Max torque of screw is 1Nm
- Cable bending-radius is diameter x 15
- Min. bending distance to housing is 5mm
- Drag mark out of the mounting area forbidden
  - Decrease switching distance by mounting on iron
- Do not use magnetically inductive screws
  - Series resistor recommended for > 5m cable length

### Life Test Data

 $\succ$ 

 $\succ$ 





+1.866.782.6339 +49.7731.8399.0 +86.21.37820625 | salesusa@standexmeder.com | info@standexmeder.com | salesasia@standexmeder.com