

S/N: K35841

Size: 12W Series

Rev: A0

Issue Date: 29-12-21 Sheet No.: 1 OF 9

SPECIFICATION FOR APPROVAL

	CUSTO	OMER APPI	ROVAL	
CONTENT:				
SIGNATURE:		DATE	Σ:	
CUSTOMER:		HM065		
PART NO.:		REV	V: <u>A0</u>	
		Manufacturer		
A 1 C1 1 1				0.1
Approved	Checked	Prepared	QA	Sales
Iodel No.: <u>K12S05</u>	0200G B55S68	-	Unit Color:	<u>BLACK</u>
put: 100- <u>240V_{AC}</u>	50/60Hz	Outp	put: $5.0V_{DC}$ 2	<u>.0A</u>
roduct Category: A	C ADAPTOR	Description: RO	OHS	

King Powerleader(HongKong)Limited

Address:Block 16 Qiantou New Industrial Park Niushan, Dongcheng District Dongguan

City, Guangdong Province, China

TEL:0769-23286919 FAX:0769-23286658



S/N: K35841

Size: 12W Series

Rev: A0

Issue Date : 29-12-21

Sheet No.: 2 OF 9

INDEX			
NO.	DESCRIPTION	PAGE	REMARK
1	Revision History	3	
2	Electrical Performance	4-5	
3	Mechanical Characteristics	5-6	
4	Environmental	6	
5	Surface Structure	6	
6	Safety & EMC	6	
7	Reliability	6	
8	Appearance Drawing	7	
9	Nameplate	8	
10	Packing Drawing	9	



S/N: K35841 Size: 12W Series Rev: A0

Issue Date : 29-12-21 Sheet No. : 3 OF 9

1.0HISTORY REVISION

Revision Date	Revision Page	Description	Remark



S/N: K35841

Size: 12W Series

Rev: A0

Issue Date : 29-12-21 Sheet No. : 4 OF 9

2.0 Electrical performance

2.1 Input Characteristics:

Rated input voltage	100-240Vac
Operating range	90-264Vac
Rated input frequency	50-60Hz
Rated input current	0.35A Max.
Power consumption (no loading)	0.1W Max. (Input voltage 115V and 230V)
Primary current protection	An adequate internal fuse on the AC input line is provide.
Configuration	

2.2 Output Characteristics:

2.2.1	Nominal dc output voltage	5.0V
2.2.2	Minimum load current	0.0A
2.2.3	Rating load current	2.0A
2.2.4	Rating output power	10.0W
2.2.5	Line regulation	The line regulation is less than ±5% while measuring at rated load and +/-10% of input voltage changing.
2.2.6	Load regulation	The load regulation for output is less than ±5%, at measured output load from 10% to 100% rated load .
2.2.7	No load voltage range	4.75-5.30V
2.2.8	Ripple and noise	≤240mVp-p
		Full load Ripple and noise 240mVp-pmax.
		Measurement is done by 20MHZ bandwidth oscilloscope and the
		output Paralleled a 0.1μF ceramic capacitor and a 10μF electrolysis
	A or :	capacitor.(test under the Condition of rated input and rated output)
2.2.9	Average efficiency	Accord with energy level VI. Average efficiency 78.70% minimum
		115V/60Hz and 230V/50Hz, output current from 100%, 75%, 50%, 25%.



Model No.:K12S050200G B55S68 Rev : A0

 S/N: K35841
 Issue Date: 29-12-21

 Size: 12W Series
 Sheet No.: 5 OF 9

2.2.10	Turn on delay time	Less than 5000 mS . At nominal input AC voltage and full load
2.2.11	Rise time	The Supply shall have a start-up rise time of less than 100 mS to rise to within regulation limits for all DC outputs.
2.2.12	Hold up time	5 mS minimum At nominal input AC voltage and full load
2.2.13	Output over-shoot	Less than 10% of nominal voltage value
2.2.14	Protection function	
	Over current protection	At rated AC input, output current in the range of/_, the power supply will protect

2.3Dielectric Withstand Voltage (HI-POT):

Engineering test:This Adapter shall be applied 3000Vac for 60s between AC input terminal to DC output terminal and enclosure. The cutoff current is specified as 10 mA; Large cargo product testing: This Adapter shall be applied 3000Vac for 2s between AC input terminal to DCoutput terminal and enclosure. The cutoff current is specified as 10 mA

2.4 Insulation Resistance:

DC $\underline{500}$ V $\underline{30}$ M Ω min between input to output and enclosure.

2.5 Overload Test:

In an ambient temperature of $\underline{25}^{\circ}$ C applies a power source of rated input with the output load adjusted to 10% of rated output and rated continuously for $\underline{4}$ Hours, after turning off 60 minutes in normal temperature.

2.6 Humidity Test:

Temperature 45 °C, 90~95% RH for 4 Hours after taken out from oven.

3.0 Mechanical Characteristics

3.1 Strain Relief Test:

Plug or SR, at their 30CM position applied a weight of 10 lbs, 1 minutes after the shift is less than 2MM.

3.2 Cord Bending Test:

The cord shall withstand a weight of $\underline{250}$ g, swinging from left to right at an angle of $\underline{120}$ degree, $\underline{40}$ cycle/min, $\underline{1000}$ times minimum. The cord shall be conductible.

3.3 Drop Test:

Product shall be dropped from a height of 80cm, onto 1cm thickness dry wood Surface 1 times from 3 different surface.

4.0 Environmental:

4.1 Operating Temperature and Humidity Range:

Operate over the temperature range of 0° to 45° , 20° to 90° relative humidity no condensation.

4.2 Storage Temperature and Humidity Range

The operation specified herein will not be adversely affected if stored or transported within the temperature limits of -20° C to $+70^{\circ}$ C with relative humidity up to 90% no condensation.



S/N: K35841 Size: 12W Series Rev: A0

Issue Date : 29-12-21 Sheet No. : 6 OF 9

5.0 Surface Structure:

5.1 Appearance: Rift, dirty etc. are not permitted.

5.2 Outline: Dimension and express as drawing

5.3 Net Weight: 100g Max.

6.0 Safety & EMC:

6.1 Safety Standard :EN62368-1:2014/A11:20176.2 EMC Standard : EN55032:2015,EN55035:2017

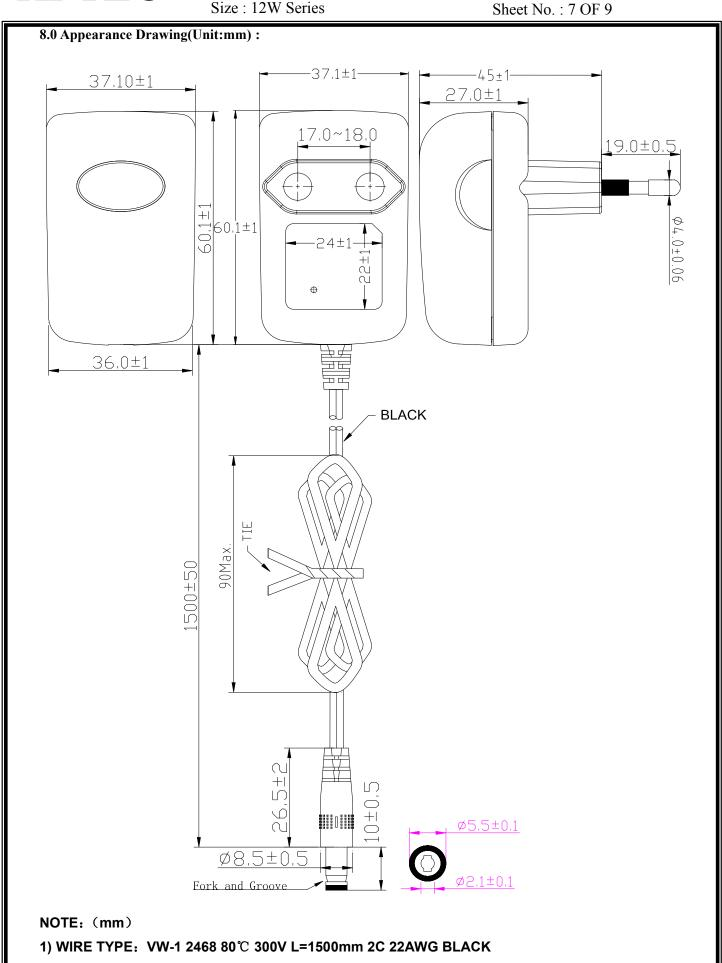
7.0 MTBF:

The design and construction of this power supply shall exhibit a minimun mean time between failure of 35000 hours full rated load operation at 20--25 $^{\circ}$ C.

KPTEC®

Model No.:K12S050200G B55S68

Rev: A0



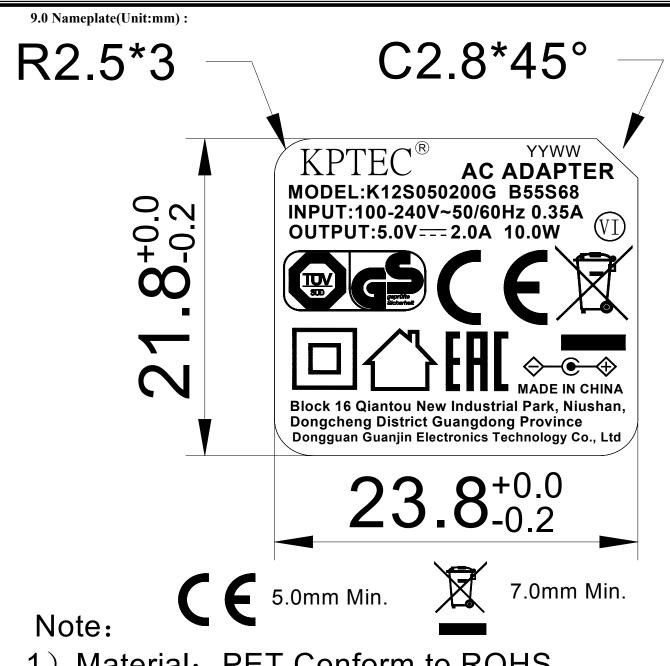
2) DC PLUG SIZE: 5.5*2.1*10MM

3) THE POLARITY:



S/N: K35841 Size: 12W Series Rev: A0

Issue Date: 29-12-21 Sheet No.: 8 OF 9



1) Material: PET, Conform to ROHS

- 2) Color: WHITE characters BLACK background
- 3) "YYWW"expressed the production cycle: "YY" the year, "WW" the week.

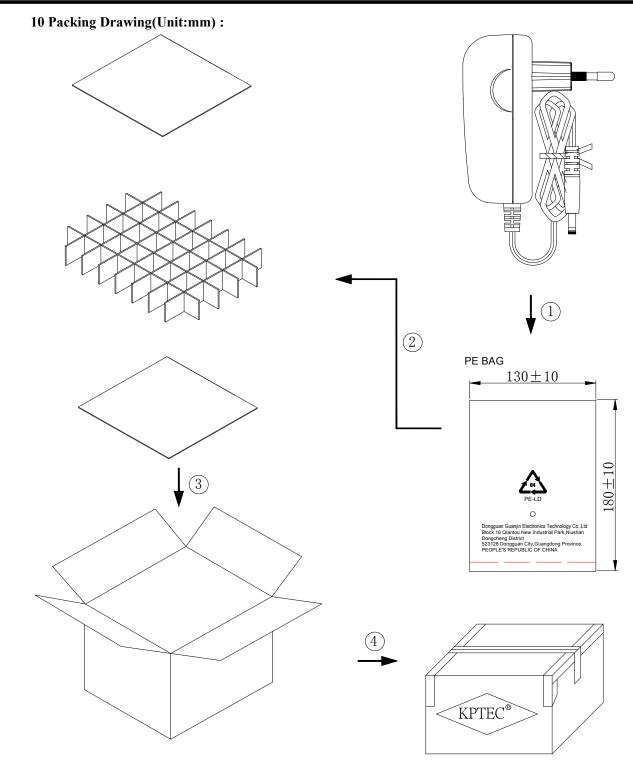


S/N: K35841

Size: 12W Series

Rev: A0

Issue Date : 29-12-21 Sheet No. : 9 OF 9



NOTE: A case of 120 PCS, a total of 3 layers, 40 PCS/layer.

- 1) Cardboard and Corrugated Board Material: B=C
- 2) PE Bag Material:0.03mm

3) Outer Carton Material: A=B

- 4) Anlistatig: No requirement.
- 5) Environmental protection requirement: 94/62/EC.
- 6) We will select cardboard packing if customer don't specify packing type.
- 7) The sample package for temporary packaging, the big goods packaging as shown above packaging.