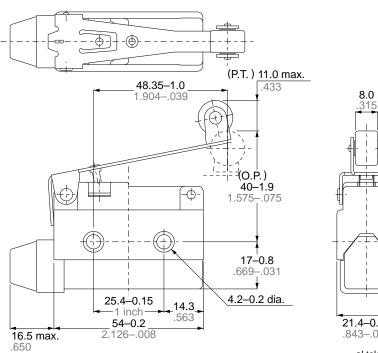
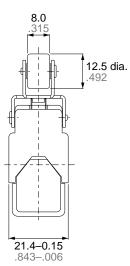
Roller lever type

AZ7121





al tolerance: -0.4-.016

STANDARDS

Standards	Applicable product	Part No.	
UL	File No. : E-122222 Ratings : 10A 250V AC Product type : Standard type only		
CSA	File No. : LR55880 Ratings : 10A 250V AC Product type : Standard type only	Order by standard part No.	
ΤÜV	File No. : J9551204 Ratings : AC-15 2A/250V onwards Product type : Standard type only		

SPECIFICATIONS

1. Contact Rating

Load	ge Load Resistive load (cos ≠=1) Inductive load (cos≠=0.4	Inductive load (cos/-0.4)	Motor or lamp load	
Rated control voltage		inductive load ($\cos\varphi=0.4$)	N.C. contact	N.O. contact
125V AC	10A	6A	3A	1.5A
250V AC	10A	4A	1.5A	1A
115V DC	0.4A	0.05A	—	—

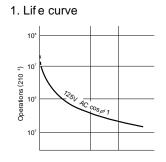
2 Contact Characteristics

Contact arrangement		1 Form C	
Initial contact resistance, max.		$15m\Omega^*$ (By voltage drop 6 to 8V DC at rated current)	
Initial insulation resistance (At 500V DC)		Min. 100 MΩ	
Initial breakdown volta	ge	1,500 Vrms for 1 min Between non-consecutive terminals 2,000 Vrms for 1 min Between dead metal parts and each terminal 2,000 Vrms for 1 min Between ground and each terminal	
Shock resistance	In the free position	Max. 98m/s ² {10G}	
	In the full operating position	Max. 294m/s ² {30G}	
Vibration resistance		55 Hz, double amplitude of 1.5 mm	
Expected life (Min. operation)	Mechanical	10 ⁷ (at 50 cpm)	
	Electrical	2 x 10 ⁵ (at 20 cpm)	
Ambient temperature/Ambient humidity		-20 to +60°C -4 to +140°F /Max. 95% R.H. (at 20°C 68°F)	
Max. operating speed		120 cpm	

*The resistance of a copper wire is not included.

3.EN60947-5-1 performance

Item	Rating	
Rated insulation voltage (Ui)	250VAC	
Rated impulse withstand voltage (Uimp)	2.5kV	
Switching over voltage	2.5kV	
Rated enclosed thermal current (Ithe)	10A	
Conditional short-circuit current	100A	
Short-circuit protection device	10A fuse	
Protective construction	IP64 (switch)	
Pollution degree	3	



DATA